DEVICES FOR SUBTLE ENERGY MEASUREMENT

By Gaétan Chevalier, Ph.D.

Research Director

Psy-Tek Subtle Energy Laboratory 741 Garden View Court, Suite 104 Encinitas, CA 92024

WHO PSY-TEK IS

Psy-Tek is laboratory and a research facility offering:

- Non-invasive health screening assessments to the general public
- Non-invasive health screening assessments to health practitioners' patients
- Research and testing of:
 - frontier devices,
 - products or
 - healing modalities

PSY-TEK INTERESTS IN RESEARCH

- Promoting new, innovative and worth-while inventions from individuals, startup companies who would find it difficult to go through universities
- Helping health practitioners and individuals to live a healthier life
- Elucidating the nature of subtle energy
- Becoming a "certification center" for newly developed biofield measuring devices
- Becoming a "water testing center"

DEVICES WE WORK WITH

- GDV Gas Discharge Visualization / Bio-Well
- Es Tek Complex
- Medical Thermal Imaging
- Biophoton system
- AMI Apparatus for Meridian Identification
- Biofeedback (EEG, EMG, HRV, SC, etc.)
- Water testing devices
- More to come

SOME OF THE DEVICES WE WORK WITH

GDV



Medical Thermal Imaging








Orion VSTAR



ES Teck Complex



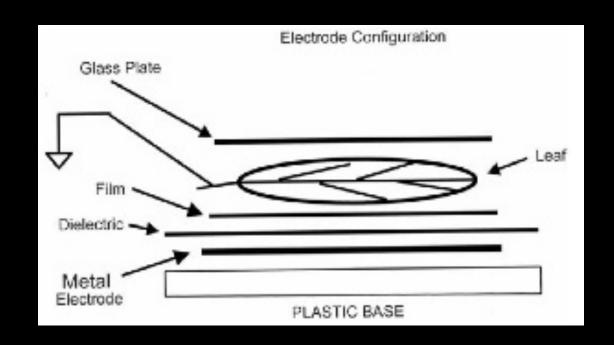
AMI



GDV: GAS DISCHARGE VISUALIZATION

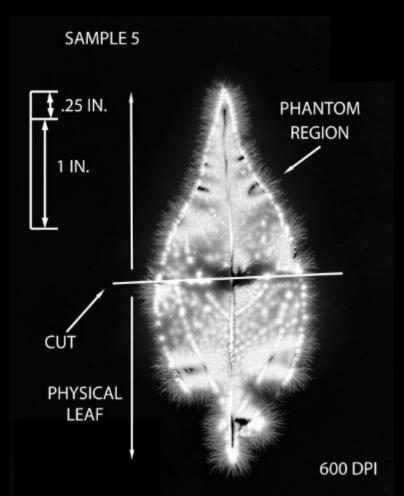
- Also called Electro-Photonic Imaging (EPI)
- An advanced form of Kirlian photography
- Developed by Dr. Konstantin Korotkov
- Generates a response of the subject in the form of electron & photon emission.
- The glow from the discharge is captured by a digital camera

BASICS OF KILLIAN PHOTOGRAPHY



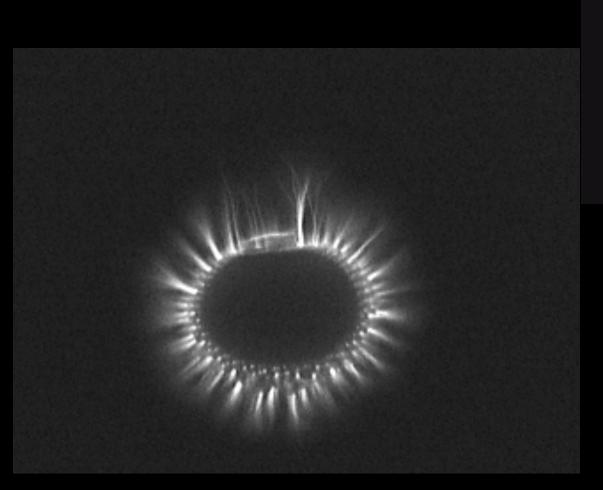
From: Hubacher, J. The Phantom leaf Effect: A Replication, Part 1. JACM, 21(2), 2015-83-90

PHANTOM LEAF EFFECT





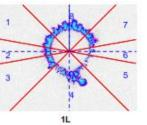
GDV: CORONA DISCARGE



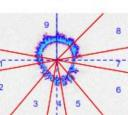


GDV Energy Field

Test 08-26-10 - Capture 1 **GDV-images without filter**



- 1. Right eye
- 2. Right ear, Nose, Maxillary sinus
- 3. Jaw . Teeth right side
- 4. Throat, Larynx, Trachea, Thyroid gland
- 5. Jaw, Teeth left side
- 6. Left ear, Nose, Maxillary sinus
- 7. Left eye
- 8. Cerebral zone (cortex)



- 1. Descending colon
- 2. Sigmoid colon
- 3. Rectum
- 4. Coccyx, Pelvis minor zone
- 5. Sacrum
- 6. Lumbar zone 7. Thorax zone
- 8. Cervical zone

2. Left kidney

4. Abdominal zone

5. Immune system

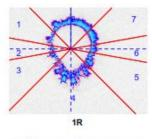
- 9. Transverse colon

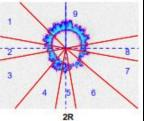
1. Cardiovascular system

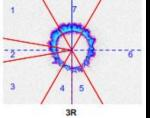
7. Cerebral zone (vessels)

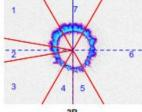
- 1. Cervical zone
- 2. Thorax zone 3. Lumbar zone
- 4. Sacrum
- 5. Coccyx, Pelvis minor zone
- 6. Blind gut
- 7. Appendix
- 8. Ascending colon
- 9. Transverse colon


2. Immune system 3. Gallbladder



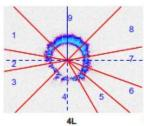








1. Thorax zone, Respiratory system

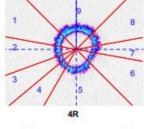


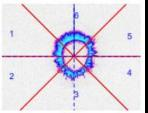
- 1. Hypothalamus
- 2. Nervous system
- -7- 4. Urino-genital system
 - 5. Adrenal 6. Pancreas
 - 7. Thyroid gland
 - 8. Hypophysis
 - 9. Epiphysis

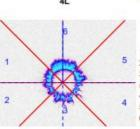
1. Hypophysis

4. Liver

- 2. Thyroid gland
- 3. Pancreas 4. Adrenal
- 5. Urino-genital system
- 6. Spleen
- 7. Nervous system
- 8. Hypothalamus
- 9. Epiphysis







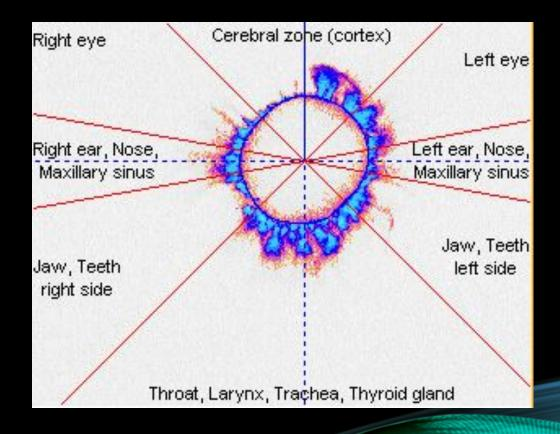
- 1. Left part of heart 2. Left kidney
- 3. Mammary glands, Respiratory
- 4. Jejunum
- 5. Right part of heart 6. Coronary vessels
- 1. Duodenum 2. leum
- 3. Mammary glands, Respiratory
- 4. Right kidney 5. Heart
- 6. Coronary vessels

PSΨ-TEK

GDV-ORGANS

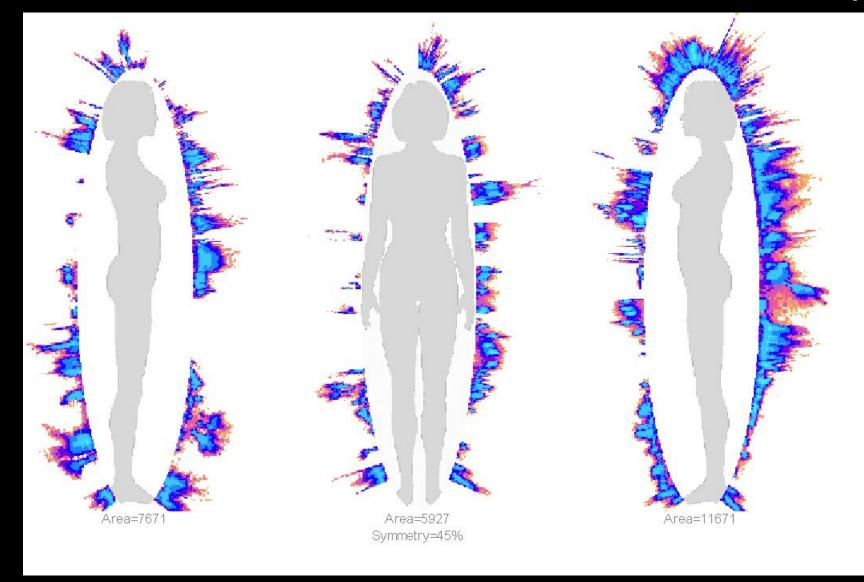
& SYSTEMS

GDV – KNOWN PATHOLOGY

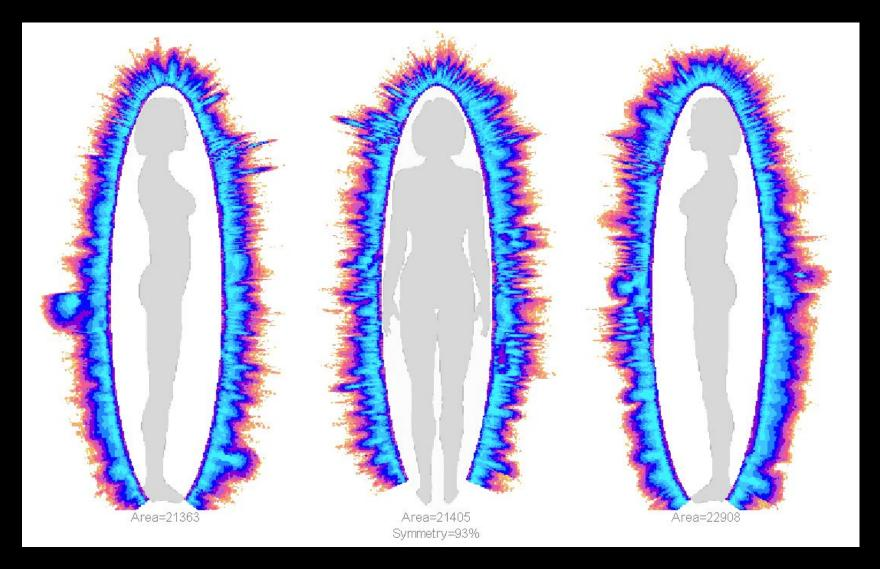


From the right thumb

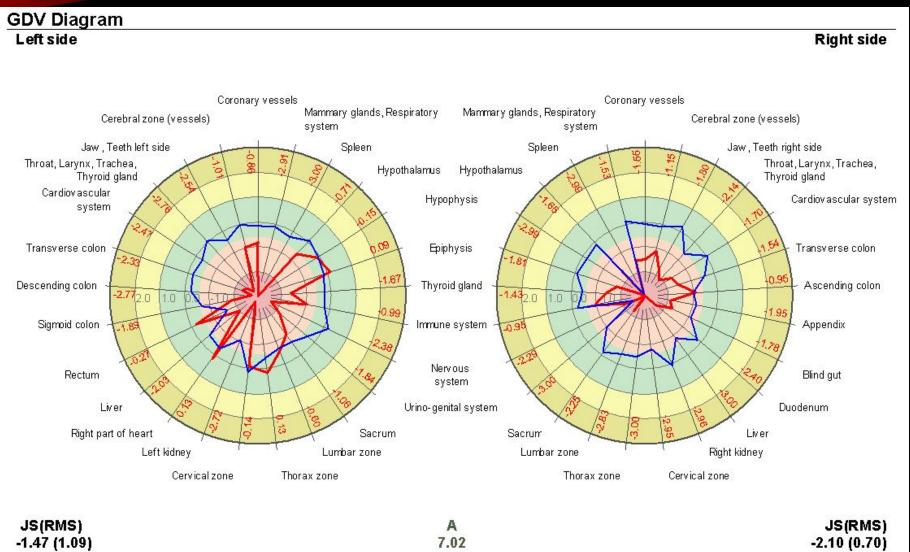
GDV ENERGY FIELD BEFORE PRANIC HEALING (PH)



GDV ENERGY FIELD AFTER PH



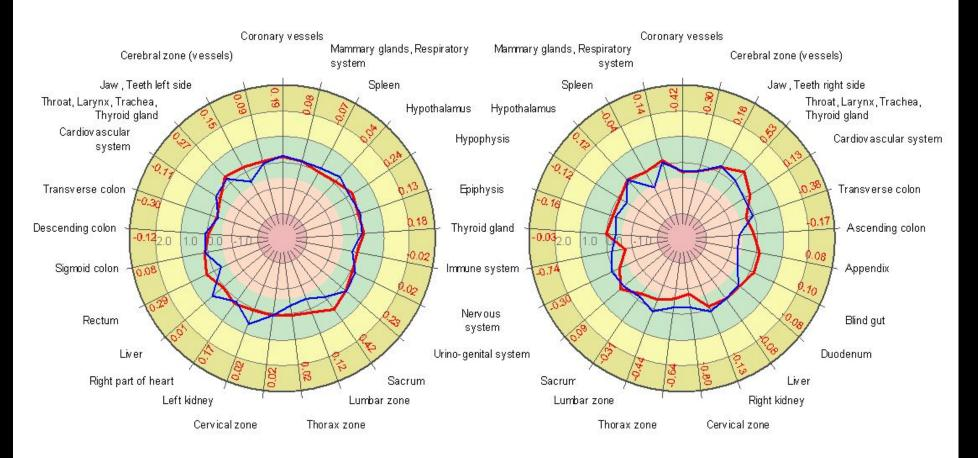
GDV – RADIAL CHART BEFORE PH



GDV – RADIAL CHART AFTER PH

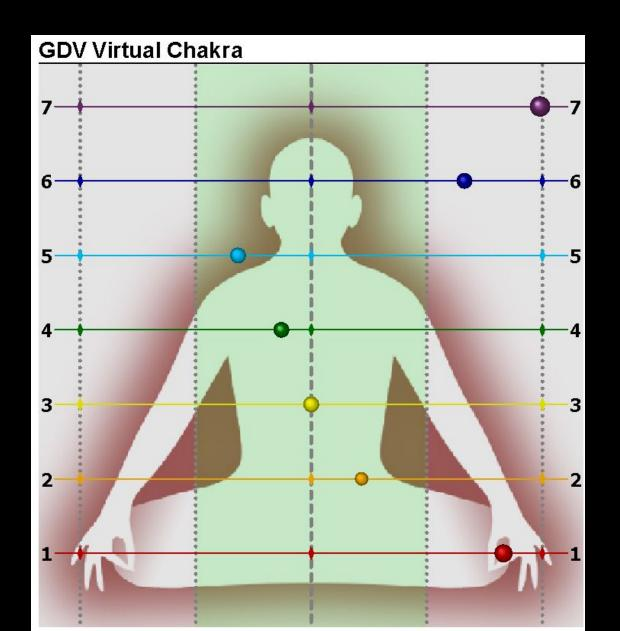
GDV Diagram

Left side Right side



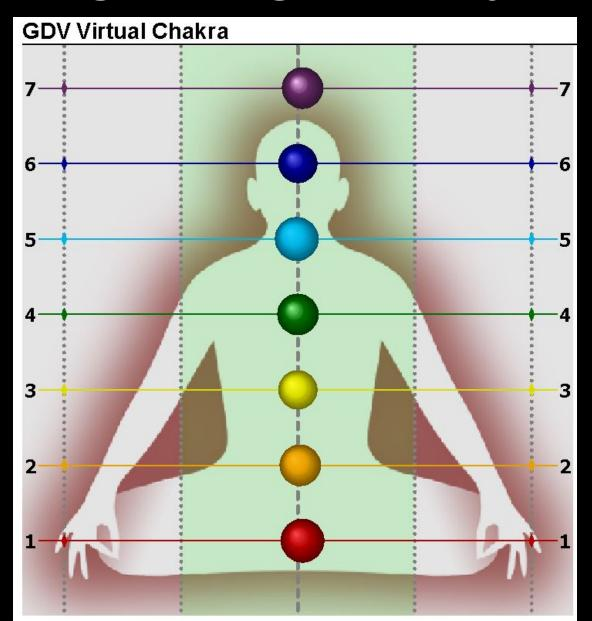
JS(RMS) 0.09 (0.15) A 0.79 JS(RMS) -0.15 (0.31)

GDV - CHAKRAS BEFOR PH





GDV – CHAKRAS AFTER PH



Thank you for your time! ©



Dr. Gaetan Chevalier Psy-Tek Subtle Energy Laboratory 741 Garden View Ct Ste 104 Encinitas, CA 92024

> 760-733-6000 info@psy-tek.com www.psy-tek.com